# Children and Young People's Health and Wellbeing in the Pontefract and Knottingley Locality

A Public Health summary report of the Health Related Behaviour Survey 2013

Wakefield District Public Health team have been using the Health Related Behaviour Survey every two years since 2009 as a way of collecting robust information about young people's health and lifestyles. This latest survey was undertaken in the spring term of 2013.

The content of the survey has been widely consulted upon and tailored for Wakefield District's needs. Three separate versions of the survey have been used with age appropriate questions as standard.

This report is based on the primary and secondary survey results from 371 Year 5 and Year 9 pupils living in the Pontefract and Knottingley Locality of the Wakefield District. Separate reports are available for the other locality areas alongside the District Wide and FE reports.

Teachers were briefed on how to collect the most reliable data by Schools Health Education Unit staff. Surveys were completed anonymously either online or on paper. Each of the schools has its own report comparing their

results to the combined sample for schools in their age phase.

### Cross-phase data and analysis

Where possible, responses have been cross-analysed and presented to highlight similarities and differences in behaviours between groups. Furthermore, some of the primary and secondary questions are identical or very similar allowing for comparison across the age range.

### 3416 young people were involved in the survey:

	Pontefract & Knottingley Locality		Wakefield District		
School Year Age	Year 5 9-10	Year 9 13-14	Year 5 9-10	Year 9 13-14	Total
Boys	49	113	531	1145	1676
Girls	42	167	499	1241	1740
Total	91	280	1030	2386	3416

This is one of a set of 7 Locality reports. A separate overall Wakefield District wide report is available to accompany this set. Pontefract and Knottingley data have been compared with the overall Wakefield District dataset, shown in brackets () in this report.

For more details, please contact SHEU Tel: 01392 667272 www.sheu.org.uk

### **TOPICS INCLUDE:**

### **Healthy Living**

Diet, physical exercise, drugs, alcohol, illness and sexual health

# Good Relationships and Mental Health

Friends, worries, stress & depression

### **Being Safe**

Bullying, crime, accidents

## Enjoying School and Activities

Enjoyment of lessons, voice in school, leisure actitivies





### **Pontefract and Knottingley Locality Primary age pupils** in Year 5 (ages 9 - 10)

### **BACKGROUND**

- 90% (85%) of pupils describe themselves as White British, 2% (5%) as Asian and 2% (4%) as mixed background.
- 71% (63%) of pupils said they live with mum and dad together, 11% (16%) said with mainly or only mum and 8% (9%) said with mum and stepdad/partner.

### **HEALTHY LIVING**

### - Healthy Eating

- 86% (88%) had a traditional breakfast on the day of the survey. 1% (5%) only had a drink and 8% (3%) had nothing at all.
  - 44% (46%) of pupils had cereal for breakfast and 30% (31%) toast or bread on the morning of the survey. 14% (11%) said they had fruit.

86%

- 59% (64%) of pupils said they would like to eat more healthily.
- 46% (51%) of pupils ate school food for lunch and 51% (46%) had a packed lunch the day before the survey.
- When asked about improving school dinner time, 66% (70%) said they should be allowed to sit with friends, 48% (49%) said less queueing and 45% (42%) said more time to eat.
- 18% (21%) of pupils had eaten 5 or more portions of fruit and vegetables on the day before the survey, 12% (13%) had eaten none.
- 70% (74%) drank between 1 and 5 cups of water on the day before the survey, 19% (17%) said they had drank 6

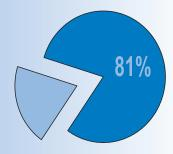
glasses or more while 11% (9%) said they had drank none.

#### **Dental Care**

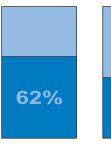
- 77% (82%) of pupils reported that they cleaned their teeth at least twice on the day before the survey. 5% (3%) said they did not clean their teeth at all the day before the survey.
- 93% (88%) of pupils had been to the dentist within the past year. 4% (9%) said more than a year ago and 2% (3%) said they had never been to a dentist.

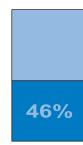
### Physical exercise

- 81% (79%) of pupils reported that they enjoyed physical activities 'quite a lot' or 'a lot'.
- 62% (67%) describe themselves as 'fit' or 'very fit'.



- 12% (6%) describe themselves as 'unfit' or 'very unfit'.
- 30% (27%) reported that they exercised four + times a day for at least 15 minutes on a school day. 31% (26%) said once or twice, 31% (39%) said 2 - 4 times and 8% (8%) said none.



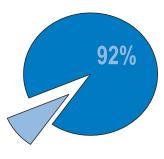


□ 62% (48%) of boys and 46% (52%) of girls walked to school on the day of the survey. 35% (43%) of pupils came by car/van and 1% (1%) came by bike.

38% (35%) of pupils said they would like to travel to school by bicycle.

### - Tobacco

- 92% (96%) of pupils said that they had never smoked at all. 6% (3%) of pupils said they had tried smoking once or twice.
- 79% (82%) of pupils said that they wouldn't smoke when they are older. 17% (14%) said 'maybe' and 4% (4%) said they will smoke when they are older.



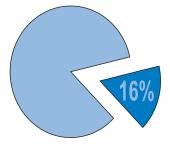
- 8% (7%) of pupils thought that 1-10% of people in their class smoked regularly. 92% (91%) said 0%.
- 29% (28%) of pupils thought that 1-10% of people in their age group in England smoked regularly. 28% (20%) said more than 10%. Only 43% (52%) said 0%.
- 3% (9%) of pupils thought that 0-10% of adults in England smoked regularly. 39% (41%) said 11-50%. 58% (50%) said more than 50%.
- 47% (43%) of pupils said that a parent or carer smokes.
- 22% (18%) said someone smokes at home in rooms that they use.
- 39% (23%) said that someone smokes in a car when they are in it too.

### - Alcohol

- 4% (2%) said they drink alcohol occasionally, 0% (0%) said they drink alcohol regularly and would like to cut back and 0% (1%) said they drink alcohol regularly and don't want to
- 63% (72%) of pupils say that they have never drunk alcohol at all. 32% (24%) said they have drunk alcohol once or

### - Illegal drugs

16% (10%) said they were 'fairly sure' or 'certain' they know someone who uses drugs (not as medicines).



# GOOD RELATIONSHIPS & MENTAL HEALTH

### - Growing up

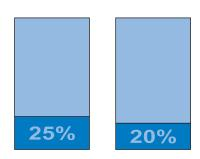
- □ 68% (62%) of pupils said that if they had a problem about growing up and body changes, they would talk to their parents about it; 19% (20%) said they would keep the problem to themselves.
- 4% (14%) of boys and 24% (20%) of girls said they worried 'quite a lot' or 'a lot' about changes to their body as they grow up.
- □ 14% (11%) of boys and 38% (19%) of girls reported that they worried 'quite a lot' or 'a lot' about the way they looked.

### - Worries

- Most pupils would share their problems with their mum or dad first.
- 29% (28%) would share a problem about school and 19% (20%) a problem about bullying with their teacher.
- 81% (72%) of pupils said they worried about at least one of the items listed in the questionnaire at least 'quite a lot'.
- ☐ The top 5 worries for Year 5 pupils were as follows:

	Boys		Girls
SATs/tests	51%	SATs/tests	55%
Crime	47%	The way you look	38%
Schoolwork/ homework	31%	Family problems	33%
Family problems	29%	Crime	31%
The Environment	24%	Problems with friends	26%

### - Self-esteem

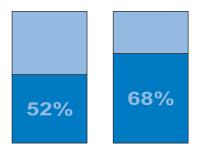


25% (35%) of boys and 20% (35%) of girls had high selfesteem scores. We usually see more boys than girls in the highest bracket.

7% (8%) of pupils had low self-esteem scores.

### **BEING SAFE**

### - Bullying



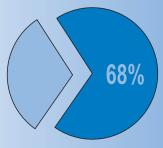
52% (69%) of boys and 68% (58%) of girls reported that they never feel afraid of going to school because of bullying.

40% (46%) of pupils said they had never been bullied at school; 9% (11%) didn't know if they had.

- 4% (8%) of pupils reported being bullied at school 'most days'.
- ☐ Behaviours reported at least 1 or 2 times in the last month:

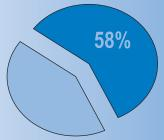
	Boys		Girls
Pushed/hit	67%	Called nasty names	36%
Called nasty names	59%	Teased/made fun of	31%
Teased/made fun of	45%	Pushed/hit	31%
Threatened	45%	Threatened	21%
Ganged up on	43%	Had belongings taken	17%

- □ 20% (22%) said the bullying happened outside at playtime and 15% (14%) said inside a classroom at playtime. 31% (27%) said it happened at or near home.
- □ 26% (24%) of pupils reported that they thought they were bullied because of the way they looked and 20% (14%) because of their size or weight.
- 68% (68%) of pupils said their school takes bullying seriously.



### - Crime

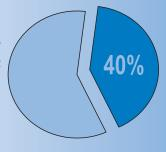
- □ 78% (78%) of pupils said they usually feel safe at school. 66% (71%) said they usually feel safe in the area where they live.
- 58% (69%) of pupils said that they had never felt unsafe with an adult.
- 31% (19%) of pupils said they had felt unsafe with an adult, 26% (16%) of pupils said they knew this adult well.



□ 14% (12%) of pupils said they told an adult straightaway about the incident while 18% (9%) said they kept it to themselves. 1% (3%) told the police.

### - Accidents

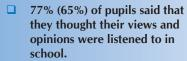
- □ 30% (28%) of pupils reported that they had a serious accident or injury in the last twelve months. 8% (10%) of pupils said the accident had happened at home; 4% (5%) said at school.
- When asked about their most recent accident or injury, 8% (9%) of pupils reported not looking or paying attention, 9% (9%) that it was another person's fault and 9% (7%) did not understand the danger.
- 17% (26%) of pupils said that they always wear their cycle helmet while cycling, 12% (15%) said usually.
- 40% (37%) of pupils said that they take care to avoid sunburn 'whenever possible'.
- □ 16% (13%) of pupils said that they have asthma. 15% (11%) of pupils said they used asthma medication in the previous week.

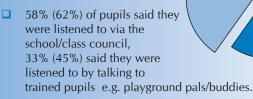


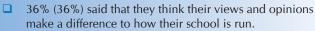
### **ENJOYING SCHOOL & ACTIVITIES**

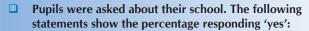
### - At school

□ 60% (50%) of pupils said that their views and opinions were asked for in school.





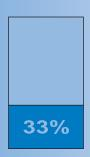





	Boys	Girls
School cares whether I am happy or not	71%	83%
My work is marked so I can see how to improve it	90%	98%
I know my targets and I am helped to meet them	86%	79%
My achievements in and out of school are recognised	65%	69%
School teaches me how to deal with my feelings positively.	69%	81%
School helps me to work as part of a team	86%	86%
In school, people with different backgrounds are valued	78%	76%
School encourages everyone to take part in decisions	88%	83%
School encourages me to contribute to community events	78%	81%
School prepares me for when I leave this school	84%	90%

### Outside school

- 35% (36%) of pupils said that they visit parks at least 'once a week'.
- 21% (19%) said they go to woods, and 22% (21%) said to countryside paths and trails at least 'once a week'.
- □ 30% (32%) of pupils go to sports fields to walk or play at least 'once a week'.





33% (40%) of boys and 17% (15%) of girls go to sports fields to play in matches at least 'once a week'.

### **KEY INDICATORS**

Pontefract and Knottingley Year 5 data have been compared with the wider Wakefield District data. The following have emerged as statistically significant differences between the Pontefract and Knottingley results and the wider Wakefield results.

- 16% of Pontefract and Knottingley pupils responded that they have a special need, long-term illness or disability which limits their daily activities or what they can do. This is higher than the 6% of pupils saying the same in the wider Wakefield District sample.
- 39% of Pontefract and Knottingley pupils said that someone smokes in a car when they are in it too. This is higher than the 23% of pupils saying this in the wider Wakefield District sample.
- 31% of Pontefract and Knottingley pupils said that they have felt unsafe with an adult. This is higher than the 19% seen in the wider Wakefield District sample.
- 22% of Pontefract and Knottingley pupils had a high selfesteem score (15 or more). This is lower than the 35% seen in the wider Wakefield District sample.
- 12% of Pontefract and Knottingley pupils said that they are 'unfit' or 'very unfit'. This is higher than the 6% seen in the wider Wakefield District sample.
- 77% of Pontefract and Knottingley pupils said that they feel their views and opinions are listened to in school. This is higher than the 65% seen in the wider Wakefield District sample.
- 2% of Pontefract and Knottingley pupils said that they 'always' use a booster seat when travelling in a car. This is lower than the 10% seen in the wider Wakefield District sample.
- 8% of Pontefract and Knottingley pupils said that they didn't have anything to eat or drink before lessons on the day of the survey. This is higher than the 3% seen in the wider Wakefield District sample.

Other interesting differences that do not achieve satistical significance due to the small sample size but are worth noting, include the following:

- 90% of Pontefract and Knottingley pupils described themselves as white Britisth compared with 85% of the wider sample.
- 71% of Pontefract and Knottingley pupils said that they live with mum and dad together compared with 63% of the wider sample.
- 69% of Pontefract and Knottingley pupils said that their diet is 'quite' or 'very' healthy compared with 77% of the wider sample.
- 77% of Pontefract and Knottingley pupils said that they had cleaned their teeth twice on the day before the survey compared with 83% of the wider sample.
- 37% of Pontefract and Knottingley pupils said that they had drank alcohol at least 'once or twice' compared with 28% of the wider sample.
- 17% of Pontefract and Knottingley pupils said that they were 'fairly sure' or 'certain' they know someone who uses drugs compared with 10% of the wider sample.

### Pontefract and Knottingley Locality Secondary age pupils in Year 9 (ages 13-14)

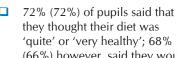
### **BACKGROUND**

- 93% (91%) of pupils describe themselves as White British, 0% (2%) as Asian and 1% (2%) as mixed background.
- □ 55% (55%) of pupils said they live with their mother and father together, 19% (16%) said with mainly or only mother and 13% (15%) said with mother and stepfather/partner.

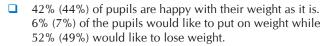
### **HEALTHY LIVING**

### - Healthy Eating

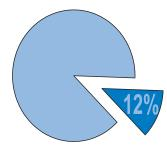
- 61% (67%) of pupils had a traditional breakfast on the day of the survey.
  11% (11%) only had a drink
  - 11% (11%) only had a drink and 15% (13%) had nothing at all.



(66%) however, said they would like to eat more healthily.



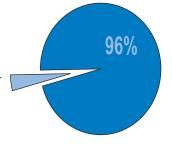
- 41% (43%) of pupils said they had school food for lunch on the day before the survey. 41% (42%) of pupils ate a packed lunch from home or went home for lunch. 14% (12%) didn't have any lunch and 4% (3%) bought lunch from a takeaway or shop.
- When asked about improving school dinner time, 83% (82%) said would like less time queueing, 70% (69%) would like more time to eat, 71% (67%) should be allowed to sit with friends and 68% (66%) need more choice.
- 39% (42%) said they eat fresh fruit, salad or vegetables 'on most days'.
- 12% (14%) of pupils had eaten 5 or more portions of fruit and vegetables on the day before the survey, 19% (14%) had eaten none.
- □ 69% (76%) of pupils said they were able to get water at school; 29% (21%) said 'not easily'.



61%

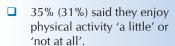
### **Dental Care**

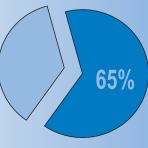
■ 96% (93%) of pupils had been to the dentist within the past year. 3% (5%) said more than a year ago and 2% (2%) said they had never been to a dentist.



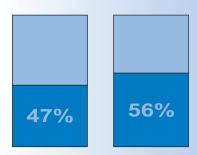
### - Physical exercise

■ 65% (69%) of pupils reported that they enjoyed physical activities 'quite a lot' or 'a lot'.





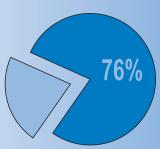
- 80% (76%) of the boys said they found it easy to be as physically active as they like compared with 59% (61%) of the girls.
- □ 11% (14%) reported that they exercised four + times a day on a school day for at least 15 minutes. 47% (42%) said once or twice, 34% (37%) said 2 4 times and 8% (7%) said none.
- 42% (42%) of boys and 24% (27%) of girls reported playing sport in their spare time, 'most days' or 'every day' in the previous week.



- 47% (49%) of boys and 56% (49%) of girls walked to school on the day of the survey. 26% (27%) of pupils came by car/van and 1% (1%) came by bike.
- 18% (16%) of boys and 7% (5%) of girls said they would like to travel to school by bicycle.

### - Tobacco

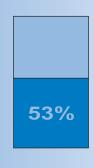
■ 76% (80%) of pupils said they had never smoked at all. 12% (12%) said they have tried smoking once or twice. 5% (4%) said they used to smoke and 7% (4%) said they smoke 'occasionally' or 'regularly'.



- When asked about their parent's views about them smoking, 77% (82%) of pupils said that they don't smoke/don't intend to smoke. 12% (11%) said their parents disapprove of smoking, 6% (4%) said their parents didn't know about it. 3% (1%) said their parents knew and disapproved.
- Asked about smoking habits, 10% (6%) said they usually smoke with a large group of friends. 5% (5%) said they usually smoke with their best friend.
- □ 38% (39%) of pupils said that their parents/carers smoke.
- □ 21% (19%) of pupils said someone smokes indoors at home in rooms that they use. 25% (22%) said someone smokes in a car when they are in it too.
- □ 96% (96%) of pupils said between 0 50% of pupils in their class smoke regularly. 4% (4%) said more than 50%. When asked about pupils their age in England these figures changed to 79% (76%) and 21% (24%) respectively.
- When asked the same question about adults in England these figures changed to 25% (24%) and 75% (76%) respectively.

### - Alcohol

17%



17% (24%) of pupils say that they have never drunk alcohol at all. 53% (51%) said they have drunk alcohol once or twice.

96%

- 23% (19%) of pupils said that they drink alcohol 'occasionally', 1% (1%) said they drink regularly but would like to cut back and 2% (3%) drink regularly and don't want to stop.
- Asked about drinking habits, 18% (17%) said they usually drink with a large group of friends. 45% (38%) said they usually drink with their parents.
- 90% (88%) of pupils said between 0 50% of pupils in their class drink alcohol regularly. 10% (12%) said more than 50%. When asked about pupils their age in England these figures changed to 59% (60%) and 41% (40%) respectively.
- When asked the same question about adults drinking regularly in England these figures changed to 7% (9%) and 93% (91%) respectively.

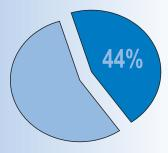


- 96% (96%) of pupils have never taken illegal drugs.
- 30% (31%) of pupils are 'fairly sure' or 'certain' that they know someone who takes drugs.
- 12% (10%) of pupils have been offered cannabis. 7% (3%) have been offered solvents used as drugs and
- 3% (3%) have been offered cocaine. By far the most commonly taken drug is cannabis, with 3% (3%) of pupils saying that they have taken cannabis. 2% (1%) have used solvents as drugs, 0% (1%) have used amphetamines and 0% (1%) said cocaine.
- 1% (2%) of pupils have taken an illegal drug and alcohol at the same time. 1% (2%) of pupils say they have taken an illegal drug within the last month.

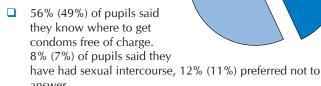
### **GOOD RELATIONSHIPS AND MENTAL HEALTH**

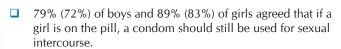
### - Relationships

- 44% (34%) of pupils said that school lessons are their main source of information about sex.
- 16% (20%) said their parents were their main source of information about sex and 20% (24%) said their friends were.



31% (34%) of pupils thought that their parents should be their main source of information about sex; 44% (37%) said school lessons should be.





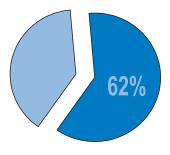
- 43% (42%) of boys and 53% (53%) of girls agreed that young people should wait until they are over 16 before having sexual intercourse.
- 62% (61%) of boys and 81% (78%) of girls agreed that young people should wait until they are in a steady relationship before having sexual intercourse.
- 63% (66%) of pupils said that when a friend wanted them to do something they don't want to do, they can 'usually or always say no'.
  - 37% (44%) said when I want a friend to do something 'I usually or always know what to say'.
- 7% (7%) of pupils said they have been threatened or hit by someone they were in a relationship with. 4% (4%) of boys and 7% (9%) of girls said that they had been pressured into doing something they didn't want to do.
- 44% (43%) of boys and 21% (25%) of girls had high selfesteem scores. 9% (7%) of pupils had low self-esteem scores.

### - Worries

☐ The top 4 worries for Year 9 pupils were:

	Boys		Girls
Exams and tests	44%	Exams and tests	59%
Family problems	27%	The way you look	53%
The way you look	25%	Family problems	38%
Relationships	24%	Problems with friends	38%

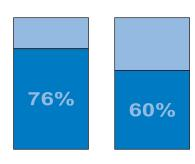
- ☐ If they were worried about the way they look, 45% (41%) of pupils would keep it to themselves. 29% (31%) said if they were worried about STIs, they would keep it to themselves.
- 62% (66%) of pupils said that they were 'quite a lot' or 'very much' happy with their lives at the moment. 20% (15%) said 'not much' at most.



63%

### **BEING SAFE**

### - Bullying



76% (80%) of boys and 60% (63%) of girls reported that they never feel afraid of going to school because of bullying.

- 48% (51%) of pupils said that they had never been bullied at school in the last 12 months; 6% (8%) didn't know if they had.
- 53% (50%) of pupils think that their school takes bullying seriously; 26% (24%) didn't know.

### - Crime

- □ 23% (22%) of pupils rate the safety of their area when going out after dark as 'poor' or 'very poor'. 5% (5%) say the same about their safety when going out during the day.
- 6% (7%) reported that they had been a victim of violence or aggression in the area where they live, in the last twelve months.

### - Accidents

- 14% (17%) of pupils reported that they had a serious accident or injury in the last twelve months. 3% (3%) of pupils said the accident had happened at home; 3% (4%) said at school.
- When asked about their most recent accident or injury, 3% (5%) of pupils reported not looking or paying attention, 8% (7%) that it was another person's fault and 2% (2%) did not understand the danger.
- 76% (77%) pupils report always wearing a seatbelt when travelling in a car, 1% (3%) report never wearing a seatbelt.
- □ 67% (65%) pupils report never wearing a safety helmet when cycling, 18% (19%) sometimes, 15% (16%) usually or always.

### **ENIOYING SCHOOL & ACTIVITIES**

### - At school

- 64% (65%) of pupils report enjoying at least half of their school lessons. 14% (13%) of pupils enjoy hardly any of them.
- 26% (24%) of pupils said that they thought their views and opinions were listened to in school.
- 49% (49%) of pupils said they want to continue in full time education after leaving school. 12% (15%) of pupils said they wanted to find a job as soon as possible.

26%

33% (30%) of pupils said they want to get training for a skilled job.

### - Outside school

- □ 34% (34%) of pupils said that they visit parks at least 'once a week'.
- 8% (11%) said they go to woods, and 14% (15%) said to countryside paths and trails at least 'once a week'.
- 25% (28%) of pupils go to sports fields to walk or play at least 'once a week'.
- □ 39% (38%) of boys and 13% (15%) of girls go to sports fields to play in matches at least 'once a week'.

### **KEY INDICATORS**

Pontefract and Knottingley Year 9 data have been compared with the wider Wakefield District data. The following have emerged as statistically significant differences between the Pontefract and Knottingley results and the wider Wakefield results.

- 36% of Pontefract and Knottingley pupils said that they found school lessons about HIV/AIDS 'quite' or 'very' useful. This is higher than the 26% of pupils saying the same in the wider Wakefield District sample.
- 46% of Pontefract and Knottingley pupils said that they found school lessons about other sex education 'quite' or 'very' useful. This is higher than the 36% of pupils saying the same in the wider Wakefield District sample.
- 49% of Pontefract and Knottingley pupils said that they have found school lessons about drugs 'quite' or 'very' useful. This is higher than the 38% of pupils saying the same in the wider Wakefield District sample.
- 44% of Pontefract and Knottingley pupils said that their school lessons are their main source of information about sex. This is higher than the 34% of pupils saying the same in the wider Wakefield District sample.
- 42% of Pontefract and Knottingley pupils said that they found school lessons about puberty and growing up 'quite' or 'very' useful. This is higher than the 34% of pupils saying the same in the wider Wakefield District sample.
- 70% of Pontefract and Knottingley pupils said that they know where to get support and advice about drug and alcohol misuse. This is higher than the 62% of pupils saying the same in the wider Wakefield District sample.
- 69% of Pontefract and Knottingley pupils said that they can get water at school. This is lower than the 76% of pupils saying the same in the wider Wakefield District sample.
- 10% of Pontefract and Knottingley pupils said that they usually smoke with a large group of friends. This is higher than the 6% of pupils saying the same in the wider Wakefield District sample.
- 85% of Pontefract and Knottingley pupils said that they 'agree' or 'strongly agree' that if a girl is on the pill, a condom should still be used for sexual intercourse. This is higher than the 78% of pupils saying the same in the wider Wakefield District sample.
- 17% of Pontefract and Knottingley pupils said that they have never drunk alcohol. This is lower than the 24% of pupils saying the same in the wider Wakefield District sample.
- 56% of Pontefract and Knottingley pupils said that they know where they can get condoms free of charge. This is higher than the 49% of pupils saying the same in the wider Wakefield District sample.
- 19% of Pontefract and Knottingley pupils said that they didn't eat any portions of fruit or vegetables on the day before the survey. This is higher than the 14% of pupils saying the same in the wider Wakefield District sample.

# The Way Forward – over to you

This work was commissioned by the Public Health Team in Wakefield Council (previously in NHS Wakefield). We are grateful to the teachers, schools and young people for their time and contributions to this survey. As a result we have excellent information to be used by schools, Wakefield Council and other relevant health, statutory and voluntary agencies. This work ensures local children and young people are listened to and their needs inform service provision, resource allocation and programme planning.

### Wakefield Schools who took part in the survey:

### Wakefield primary schools:

Ackworth Howard CEVC J&I School, All Saints Featherstone CEVA JI&N School, Ash Grove J&I School, Castleford Half Acres J&I School, Castleford Oyster Park Primary School, Castleford Park Junior School, Castleford Redhill Junior School, Dane Royd 1&I School, Featherstone Streethouse 1&I School, Flanshaw J&I School, Flanshaw St. Michaels CEVC Primary School, Heath View School, Hemsworth St. Helen's CE J&I School, Hemsworth West End Primary School, Holy Family and St. Michael's Catholic Primary School, Horbury St Peter's CEVC Junior School, Kirkhamgate Primary School, Knottingley CE VC Junior and Infant School, Mackie Hill J&I School, Mill Dam Junior & Infant School, Newton Hill J&I School, Normanton Altofts Junior School, Normanton Common Primary School, Normanton Junior School, Ossett Flushdyke J&I School, Outwood Ledger Lane J&I School, Pontefract Orchard Head J&I School, Ryhill JI&N School, Sacred Heart Catholic Primary School, Simpsons Lane Academy, South Hiendley J&I School, St. Austin's Catholic Primary School, The Mount Junior & Infant School, Towngate Primary School, Wakefield Hendal Primary School, Wakefield Pathways School and Wakefield Pinders Primary JI&N School.

### Wakefield secondary schools:

Airedale Academy, Carleton Community High School, Castleford Academy, Crofton Academy, De Lacy Academy, Horbury Academy, Kettlethorpe High School, Minsthorpe Community College, Ossett Academy, Outwood Grange Academy, Pinderfields Hospital School, St. Wilfrid's Catholic High School and Sixth Form College, The Freeston Academy, The King's School and Wakefield City Academy.

### **Wakefield FE Colleges:**

Wakefield College (Wakefield Campus, Castleford Campus and Thornes Park Campus) and New College Pontefract.

# For more information about the survey please contact:

Jane Stark (before mid August 2013) or Lynette Hawes (after mid August 2013) Wakefield Council janestark@wakefield.gov.uk lhawes@wakefield.gov.uk

Tel: 01924 306 315 or Tel: 01924 302409

www.wakefield.gov.uk



